

Dating Australia's uranium deposits

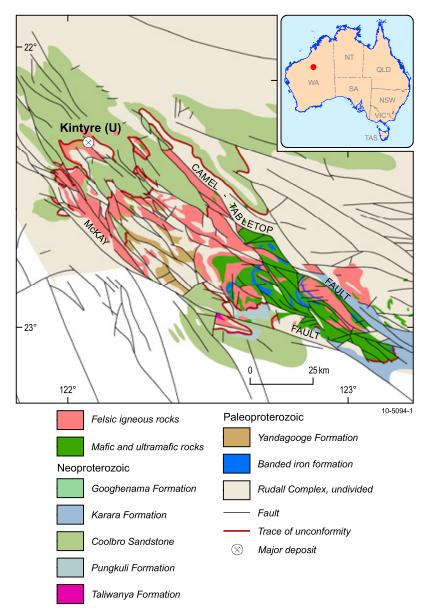
Chemical dating of uraninite to encourage explorers

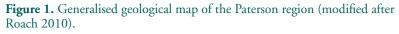
Australian Government Geoscience Australia



Andrew Cross, Subhash Jaireth, David Huston and Roger Skirrow

Australia hosts the largest uranium reserves in the world, boasting 23 per cent of the global total, and is currently the third ranked uranium producer behind Kazakhstan and Canada. Nevertheless, there are only scarce geochronological data on the timing of formation for the majority of Australian uranium deposits.





Because uraninite is commonly a major ore constituent of many primary uranium deposits its geochronology has the potential to provide a direct age of mineralisation. This contrasts with other geochronological studies of mineral deposits where the age of mineralisation is based on the inference that the dated mineral (such as muscovite, biotite, monazite and xenotime) crystallised at the same time as the ore. Additionally, the high concentration of uranium in uraninite requires only a relatively short time period for the accumulation of significant concentrations of radiogenic lead.

To encourage exploration for uranium, Geoscience Australia researchers undertook dating of selected uranium deposits as a part of its Onshore Energy Security Program (2006 to 2011; Skirrow 2011). This article outlines the results from the Kintyre deposit in Western Australia and the Oasis deposit in Queensland where the timing of uranium mineralisation was directly dated using Electron-Probe Micro-analysis (EPMA) chemical uranium-thorium-lead (U-Th-Pb) uraninite analysis. This analysis measures the natural radioactive decay of uranium and thorium to lead to measure time.





Chemical analysis of uraninite

It is just over 100 years since the very first U–Pb age determinations were carried out on uranium-bearing minerals. Although truly landmark studies in their time, the chemical U–Pb ages determined by Bertrum Boltwood and Arthur Holmes were done before the existence of isotopes was recognised. They had only rudimentary estimates of the U–Pb decay rate and were unaware that thorium also decays to lead (²³²Th–²⁰⁸Pb). Although the vast majority of all U–Pb age determinations undertaken currently are isotopic (that is, ²³⁵U-²⁰⁷Pb, ²³⁸U-²⁰⁶Pb), chemical U–Th–Pb dating has also been used to determine the timing of geological events since the early 1990s. The chemical analyses are almost exclusively undertaken by EPMA and the vast majority of geochronological work has been carried out on monazite (Suzuki & Adachi 1991; Montel et al 1996; Cocherie et al 1998; Williams et al 1999). This method, however, can also be affectively applied to date uraninite (Bowles 1990, Förster 1999, Kempe 2003).

Chemical U-Th-Pb dating is based on the premise that all lead in the sample is radiogenic in origin, derived solely from the radiogenic decay of ²³⁵U, ²³⁸U and ²³²Th. A composite age equation combining all three decay schemes is then used together with the EPMA-derived concentrations for uranium, thorium and lead. The equation is then solved by iteratively substituting a value for t (time) into each of the equations until a solution is reached (for a full explanation of the technique see Cross et al 2011 and Montel et al 1996). Cross et al (2011) recently highlighted the potential of this method for dating uraninite by demonstrating a strong agreement between the existing and/or inferred ages of the uraninites studied, with the Chemical U-Th-Pb ages and independent SHRIMP 207Pb/206Pb results. A potential drawback of the method however, is that common or environmental lead cannot easily be detected and accounted for. Although Bowles (1990) and Cross et al (2011) note very low common lead contents in some natural uraninites, this should not be assumed to be the case for all uraninite. However, Cross et al (2011) concluded that EPMA chemical dating of uraninite is able to provide relatively inexpensive, robust reconnaissance-level age determinations.

EPMA analyses were undertaken using a Cameca SX100 electron microprobe located at the Research School of Earth Sciences (RSES) at the Australian National University (ANU) in Canberra. The uraninite grains were analysed for uranium, thorium, lead, yttrium, silicon, calcium, titanium and iron using a 15 kV electron beam regulated at 100 nA. Full details of the analytical procedures and methodology are described in Cross et al (2011). The uraninite standard U6897 (~1058 to ~1043 Ma (Bill Davis, Geological Survey of Canada, personal communication) was used as an internal check for the EPMA U–Th– Pb chemical dating results.

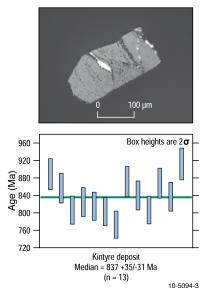


Figure 2. Representative reflected light image of Kintyre uraninite grain (top) and plot of EPMA chemical U–Th–Pb ages for the Kintyre deposit. The highly reflective area in the centre of the uraninite is galena.

Kintyre deposit

The Kintyre unconformityrelated uranium deposit (latitude: 122.0709°E, longitude: 22.3387°S) is located about 420 kilometres southeast of Port Hedland, in the Paterson Orogen, Western Australia. It is jointly owned by Cameco Corporation (70 per cent) and Mitsubishi Development Pty Ltd (30 per cent). It is one of the largest unconformity-related deposits in Australia outside the Pine Creek Orogen with a resource of 24 000 tonnes of U₂O₂ (OZMIN database).

The Kintyre deposit is hosted by the Paleo– to Mesoproterozoic Rudall Complex (figure 1), comprising carbonaceous metasediments of the Yandagooge Formation adjacent to the unconformity with the Neoproterozoic Coolbro



Sandstone, the basal unit of the overlying Yeneena Basin (McKay & Miezitis 2001). The Coolbro Sandstone and Rudall Complex were subsequently folded and deformed during the ~840 to ~810 Ma Miles Orogeny (Huston et al 2010). Uranium typically occurs as uraninite in carbonate–chlorite veins which tend to be concentrated in the hinges of folds and have an orientation sub–parallel to the axial planes.

Geochronological data constrain deposition of sediments in the Yeneena Basin occurred between ~910 Ma, the age of the youngest detrital zircon in the basal Coolbro Formation (Bagas & Nelson 2007), and ~830 Ma, the age of intermediate to mafic rocks that intrude the lower part of the basin (D. Maidment, unpublished data). These constraints are compatible with a Pb–Pb isochron age for carbonate rocks of the Isdell Formation of ~860 Ma (R Maas & DL Huston, unpublished data), interpreted as a diagenetic age. The sample of Kintyre uraninite (ANSTO minerals number Kintyre-13) was collected from the mineralised zone of the deposit in 1997 by CRA Exploration Pty Ltd and analysed by ANSTO in the same year.

The EPMA chemical U–Th–Pb uraninite results from Kintyre were interpreted by Cross et al (2011) to have a crystallisation age of 837 +35/-31 Ma (figure 2). This result is similar to the ~845 Ma age suggested for mineralisation by R.Maas of the University of Melbourne in Huston et al (2009) and confirms that uranium mineralisation post dates the host rocks of the Paleoproterozoic Yandagooge Formation and is likely related to the ~840 to ~810 Ma Miles Orogeny. Importantly, the recognition of unconformity– related mineralisation of Neoproterozoic age in the Paterson Orogen has implications for similar uranium systems related to other Neoproterozoic regions in Australia.

Oasis deposit

The Oasis uranium deposit (latitude: 144.4461° E, longitude: 18.8035°S) is located 20 kilometres northwest of Lynd in the Georgetown Inlier, northeast Queensland. Uranium mineralisation in this region is predominantly volcanic-related and associated with calderas, ring-dykes and linear fracture-controlled intrusion systems (McKay and Miezitis 2001). The largest deposits in the region are Ben Lamond and Maureen and the mineralisation is thought to have occurred in two main episodes, the late Devonian to early Carboniferous and the late Carboniferous to early Permian (McKay and Miezitis 2001). The age of the Maureen deposit is inferred to be 330 \pm 10 Ma based on a uranium–lead age of fluorite closely associated with mineralisation (Huston et al 2011a).

In contrast to the dominant volcanic–related uranium mineralisation in the Georgetown region, the Oasis deposit is hosted

by a north-trending shear zone that cuts the Mesoproterozoic Mywyn Granite, which intrudes Paleo- to Mesoproterozoic metasedimentary rocks of the Etheridge province. The mineralised zone comprises a mylonitic, biotite-rich unit that is tabular in shape, ranges from less than 10 to 15 metres thick and extends for 300 metres along strike reaching a depth of 175 metres with grades between 0.12 to 0.17 per cent U₃O₈ (Huston et al 2011b). Uraninite is the dominant ore mineral which in some cases appears to have overgrown biotite (Huston et al 2011b).

The host Mywyn Granite is an S-type, strongly deformed foliated, feldspar porphyritc granite. Recent SHRIMP U-Pb zircon geochronology reported by Neumann and Kositcin (2011) has constrained the crystallisation age of this unit to 1559 ± 3 Ma, which provides a maximum age for uranium mineralisation. Analyses of muscovite and biotite from the mineralised mylonitic zone, using the argon⁴⁰/argon³⁹ method (Ar-Ar) have ages between 439 to 429 Ma. The ~439 Ma age was interpreted by Huston et al (2011b) to represent a minimum age of mylonitic deformation, whereas the ~429 Ma age, a later period of muscovite growth.

The EPMA chemical U–Th– Pb analyses of uraninite from the mineralised mylonitic zone were interpreted by Huston et al (2011b) to have crystallised at 433 +3/-4 Ma. This result is



well within error of the 439 to 429 Ma mica ages determined from the same samples. Therefore, the period between ~440 to ~430 Ma is seen to be a good estimate for the timing of uranium mineralisation at the Oasis deposit. This result suggests that uranium mineralisation at the Oasis deposit was influenced by the mid–Silurian, Benambran deformational event which affected much of North Queensland including the Camel Creek, Hodgkinson and Charters Towers regions (Champion et al 2009). Additionally, this new age for the Oasis deposit demonstrates that uranium mineralisation in the Georgetown region has occurred in possibly three different time periods, the mid-Silurian, late Devonian to early Carboniferous and the late Carboniferous to early Permian.

Conclusions

The EPMA chemical ages for the Kintyre unconformity–related uranium deposit and the Oasis shear–hosted uranium deposit are considered relatively robust radiometric age determinations. In both cases, the EPMA chemical ages are supported by independent isotopic results. These results demonstrate that in some circumstances, EPMA chemical U–Th–Pb geochronology of uraninite can be used to directly date uranium mineralisation, providing relatively inexpensive, robust, reconnaissance-level radiometric age determinations.

Acknowledgements

The authors are grateful to Doug Collier and Chris Hilliard for carrying out mineral separations and support for this work. Cameco Corporation is thanked for access to uraninite separates from the Kintyre deposit. U6897 uraninite standard was kindly supplied by Bill Davis (Geological Survey of Canada) and Daniel McIlroy provided drafting support.

References

Bagas L & Nelson DR. 2007. Provenance of Neoproterozoic sedimentary rocks in the northwest Paterson Orogen, Western Australia. Central Australian Basins Symposium Special Publication, Northern Territory Geological Survey.

Bowles JFW. 1990. Age dating of individual grains of uraninite in rocks from electron microprobe analysis. Chemical Geology, 83: 47-53.

Cocherie A, Legendre O, Peucat JJ & Kouamelan AN. 1998. Geochronology of polygenetic monazites constrained by in situ electron microprobe Th—U—total Pb determination: implications for lead behaviour in monazite. Geochimica et Cosmochimica Acta 62: 2475-2497.

Champion DC, Kositcin N, Huston DL, Mathews E & Brown C. 2009. Geodynamic Synthesis of the Phanerozoic of eastern Australia and its implications for metallogeny. Geoscience Australia Record 2009/18. Available at: https://www.ga.gov.au/products/servlet/ controller?event=GEOCAT_ DETAILS&catno=68866

Cross A, Jaireth S, Rapp R & Armstrong R. 2011. Reconnaissancestyle chemical U-Th-Pb dating of uraninite. Australian Journal of Earth Sciences 58: 675–683.

Förster H.-J. 1999. The chemical composition of uraninite in Variscan granites of the Erzgebirge, Germany. Mineralogical Magazine April 1999 63(2): 239–252.

Huston D, Maas R, Kositcin N & Fraser G. 2011a. Maureen U deposit Queensland. In Skirrow RG (ed). Uranium mineralisation events in Australia: geochronology of the Nolans Bore, Kintyre, Oasis, Mt Gee-Armchair, and Maureen deposits. Geoscience Australia Record 2011/12. Available at: https://www.ga.gov.au/products/ servlet/controller?event=GEOCAT_

DETAILS&catno=71639

Huston DL, Fraser G, Cross A & Kositcin N. 2011b. Oasis U deposit, Queensland. In Skirrow RG (ed). Uranium mineralisation events in Australia: geochronology of the Nolans Bore, Kintyre, Oasis, Mt Gee-Armchair, and Maureen deposits. Geoscience Australia Record 2011/12. Available at: https://www.ga.gov.au/products/ servlet/controller?event=GEOCAT_ DETAILS&catno=71639

Huston DL, Czarnota K, Jaireth S, Williams NC, Maidment D, Cassidy KF, Duerden P & Miggins D. 2010. Mineral systems of the Paterson region. In Roach IC (ed). Geological and energy implications of the Paterson airborne electromagnetic (AEM) survey, Western Australia. Geoscience Australia Record 2010/12. Available at: https://www.ga.gov.au/products/ servlet/controller?event=GEOCAT_

DETAILS&catno=70302

Huston DL, Maas R, Miggins D, Maidment DW, Czarnota K, Preiss W, & Cassidy K. 2009. Neoproterozoic mineralisation in Australia: timing and geodynamic setting. In: Proceeding of the 10th Biennial SGA Meeting.



AUS GEES

Kempe U. 2003. Precise electron probe age determination in altered uraninite: consequences on the intrusion age and the metallogenic significance of the Kirchberg granite (Erzgebirge. Germany). Contributions to Mineralogy and Petrology 145: 107–118.

McKay AD & Miezitis Y. 2001. Australia's uranium resources, geology and development of deposits. AGSO-Geoscience Australia, Mineral Resource Report 1.

Montel J-M, Foret S, Veschambre M, Nicollet C & Provost A. 1996. Electron microprobe dating of monazite. Chemical Geology 131: 37–53. Neumann NL & Kositcin N. 2011. New SHRIMP U-Pb zircon ages from north Queensland, 2007–2010. Geoscience Australia Record 2011/38. Available at: https://www.ga.gov.au/products/servlet/

controller?event=GEOCAT_DETAILS&catno=72648

Roach IC (ed). Geological and energy implications of the Paterson airborne electromagnetic (AEM) survey, Western Australia. Geoscience Australia Record 2010/12. Available at: https://www.ga.gov.au/products/servlet/

controller?event=GEOCAT_DETAILS&catno=70302).

Skirrow RG (ed). 2011. Uranium mineralisation events in Australia: geochronology of the Nolans Bore, Kintyre, Oasis, Mt Gee-Armchair, and Maureen deposits. Geoscience Australia Record 2011/12. Available at: https://www.ga.gov.au/products/servlet/controller?event=GEOCAT_DETAILS&catno=71639

Suzuki K & Adachi M. 1991. Precambrian provenance and Silurian metamorphism of the Tsubonnsawa paragneiss in the South Kitakami

terrane, Northeast Japan, revealed by the chemical Th–U–total–Pb isochron ages of monazite, zircon and xenotime. Geochemical Journal 25: 357–376.

Williams ML, Jercinovic MJ & Terry MP. 1999. Age mapping and dating of monazite on the electron microprobe; deconvoluting multistage tectonic histories. Geology, 27: 10-23-1026.

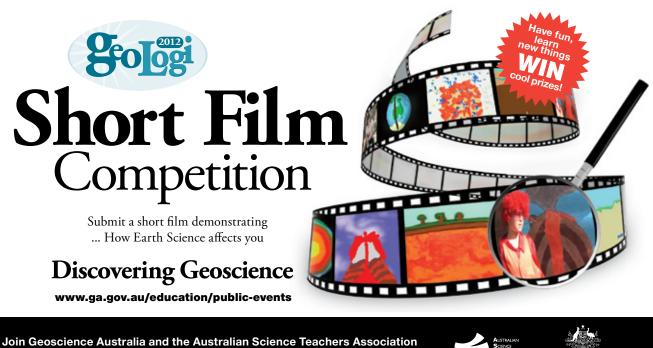
For more information

email ausgeomail@ga.gov.au

Related articles/websites

Uranium mineralisation events in Australia: geochronology of the Nolans Bore, Oasis, Kintyre, Mt Gee-Armchair and Maureen uranium deposits (Geoscience Australia Record 2011/12)

https://www.ga.gov.au/products/ servlet/controller?event=GEOCAT_ DETAILS&catno=71639



Join Geoscience Australia and the Australian Science Teachers Association Celebrate Earth Science Week: 14-20 October



CC ①

© Commonwealth of Australia 2012.